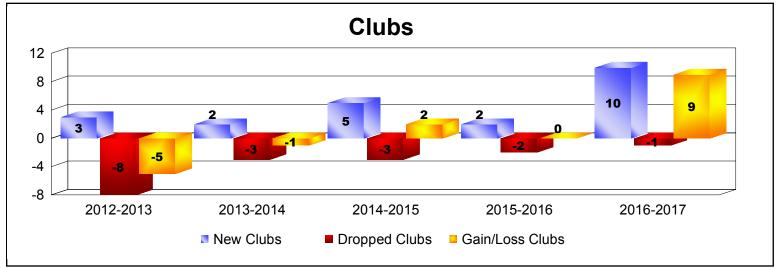
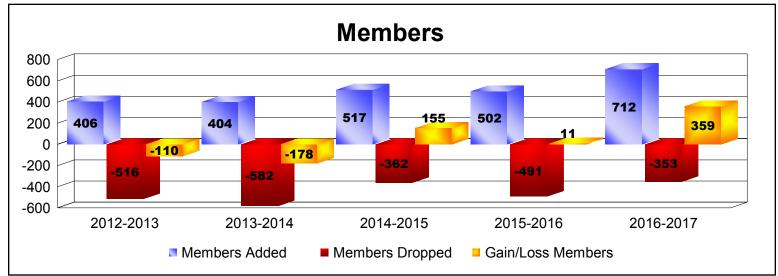
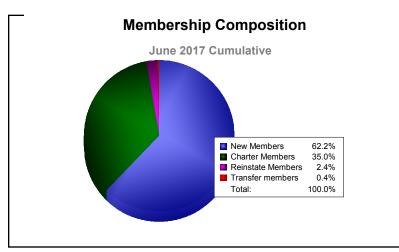
District 354 A

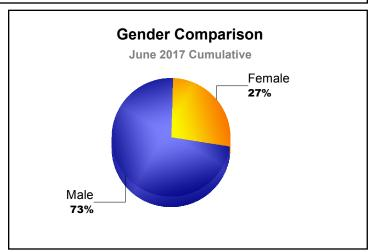
As of June 2017 Cumulative

Year	New Clubs	Dropped Clubs	Gain/ Loss Clubs	New Members	Charter Members	Reinstate Members	Transfer Members	Total Member Added	Total Members Dropped	Gain/ Loss Members
2012-2013	3	-8	-5	331	68	7	0	406	-516	-110
2013-2014	2	-3	-1	277	116	7	4	404	-582	-178
2014-2015	5	-3	2	329	154	19	15	517	-362	155
2015-2016	2	-2	0	360	97	44	1	502	-491	11
2016-2017	10	-1	9	443	249	17	3	712	-353	359
Average	4	-3	1	348	137	19	5	508	-461	47









MBR0065 Page 1 of 1 7/21/2017 12:50:40PM